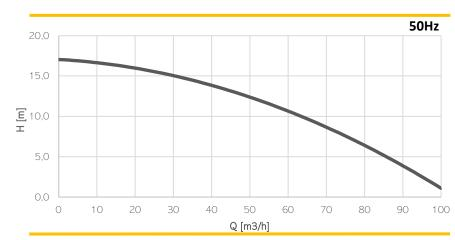
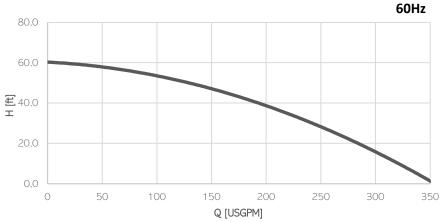
ELECTRIC PUMP EL7.5SS

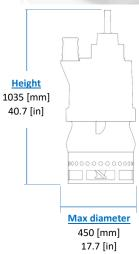








Model	EL7	.5SS	
Brake Power [kW HP]	9	12	
Electric Power [kW HP]	10.4	14	
Frequency [Hz]	50	60	
Efficiency [%]	32%	32%	
Number of Poles	4	4	
RPM	1450	1740	
Voltage [V]	400	460	
Rated Current [A]	18.8	16.2	
Solid handling [mm in]	25	25 1	
Discharge (Hose adaptor) [mm in]	100	4''	







Insulation class H



1 x H07RN-F 4G10 length 20m

A

Operating Conditions

Max liquid temperature 35°C Min Submersion depth 380mm

Materials

Part	Standard
Casing	Cast Iron EN-GJS500
Body	Cast Iron EN-GJS500
Wear Parts	High chrome EN-GJN-HV600 (CH6)
Minimum hardness [HB]	550
Main shaft	High tensile 39NiCrMo3
PH Range	5-10

Seals and lubricants

Version	STANDARD
Motor Side	MECHANICAL
Impeller Side	MECHANICAL
Oil type	ISO32